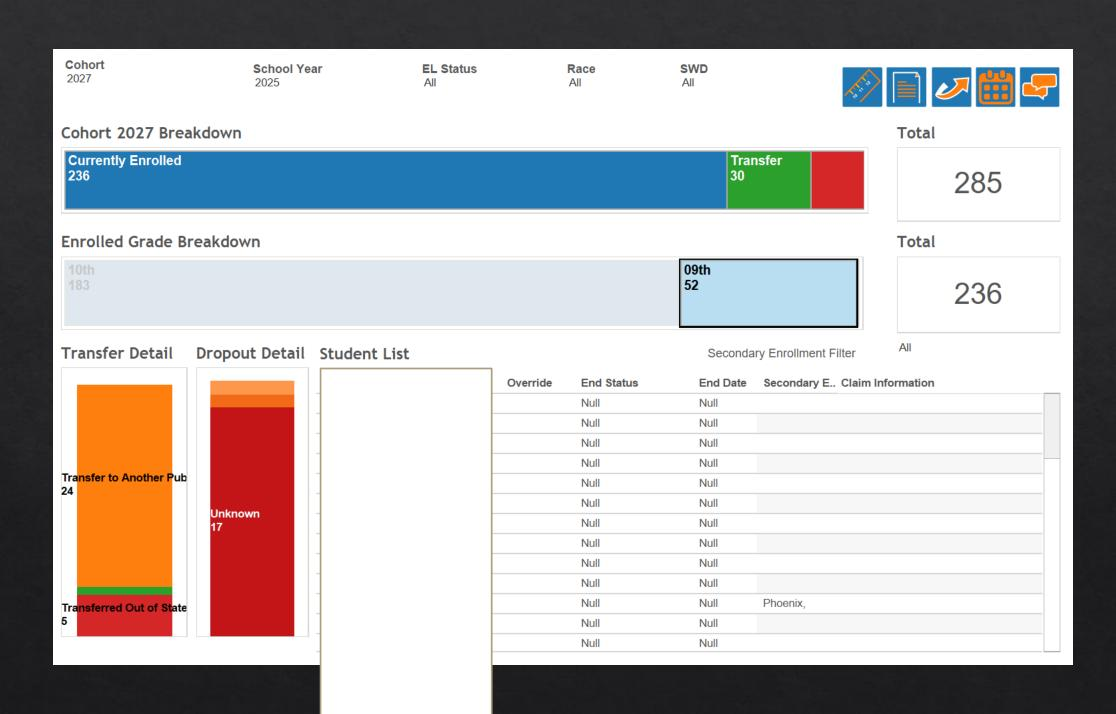




GOAL: 90%+ Graduation Rate

"Begin with the end in mind." – Stephen Covey, 7 Habits of Highly Effective People



If graduation were held today, we would have a 71.6% graduation rate.

By the numbers(Graduation Rate)

- \Rightarrow 285-30(transfers)=255
- ♦ 255-19(dropouts)=236
- ♦ 255 x .90=229
- ♦ 183 currently on track to graduate
- ♦ An additional 46.5, or 229 total students, would equal a on 90% graduation rate.

School Year	. 2025	Washington Students Missi	ng Credits	
School	All	Cohort 2027 students missing cre	dits	(
Cohort	2027	Student Search		· ·
SWD	All			
	All		20.0 18.0	
GAA	All		18.0	
Other Enrol	lment		18.0	
All			17.5	
			17.5	
Intent to Gr	aduate	-	17.5	
AII			17.5	
Requiremen	nt		17.0	
✓ NinthLit			17.0	
✓ AmerLit			16.5	
✓ ELAOth	ercore		16.5	
✓ Geo			16.0	
✓ Alg II			16.0	
✓ MathCo			15.5	
✓ AmerGo ✓ WorldH			15.5	
✓ WorldH ✓ USHist	ISC		15.5	
✓ Econ			15.5	
✓ Bio			14.5	
✓ Phys			14.5	
\vdash	rthEnvrAPIB	_	14.0	
✓ SciCore ✓ WL			14.0	
	/L_JROTC_FA		13.5	
✓ Health			13.5	
PerFit			13.5	
✓ PE ✓ Elective			13.5	
CommSe			13.0	
✓ TotalCre			13.0	
_			13.0	
			13.0	
			12.5	
			12.5	

Student Detail Preview

Click on a student to the left to see credits by requirement.



Select Year Current Year

School ADA Attendance Comparison SY2024-2025

EL Status

84.7%

Grade Multiple values Associate

Cluster

School

Month

Washington









ΑII

Race/Ethnicity All

Gender All

Gifted All

Sp. Ed. Status All

Cohort All



Carver STEAM

Douglass

Washington Invictus Mays

South Atlanta Therrell

Long

Young Sylvan Carver Early

Miles Hollis

Boyd Cascade

King

Slater Cleveland

Bunche

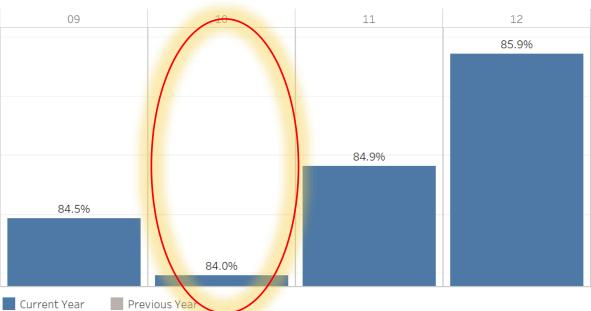
KIPP Soul Primary

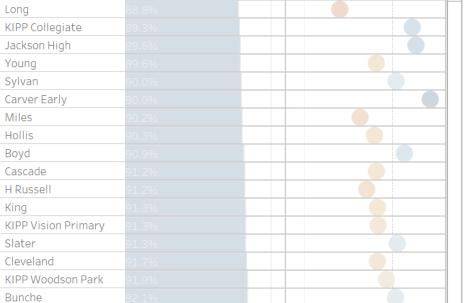
H Russell

Subject to filters above



Comparison Across Grades





100.0% -5.0%

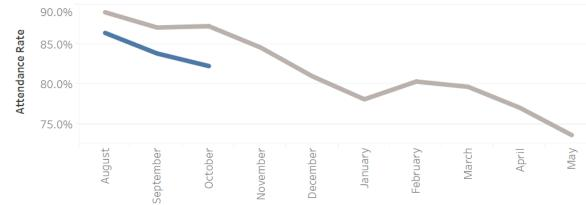
0.0%

Change From Sort By Attendance Rate Attendance Last Year to Date

80.0%

60.0%

Comparison Across Years



One of our challenge areas for Cohort 2027 is Student Attendance which is currently at 84.0 ADA

The following steps will be taken to help improve this data point:

- Phone Calls
- Teacher Conferences
- Robo Calls(daily)
- Daily monitoring of APS Graphs
- Parent Conferences
- Attendance Contracts
- Home Visits
- Goal Setting
- Tracking Sheet

- Check In/Check Out
- Targeted Town Hall
- SW Referrals
- CIS
- WCI
- MTSS
- Celebrations (Individual/Group)
- PBIS
- Wrap Around services as needed

APS Suspension Comparison











Select Year Current School Year

Suspension Rate OSS Rate

Associate All

School Type Multiple values

Cluster All

Month All

Gender Multiple values

Grade

Multiple values

SWD

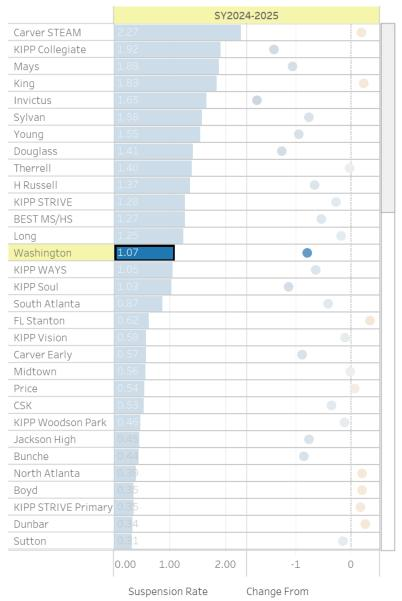
Race/Ethnicity All

Cohort All

EL Status All

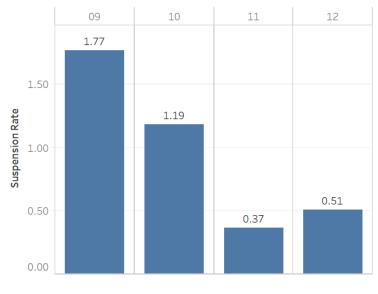
Homeless All

School Comparison

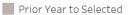


Last Year

Suspension by Grade







Monthly Suspension



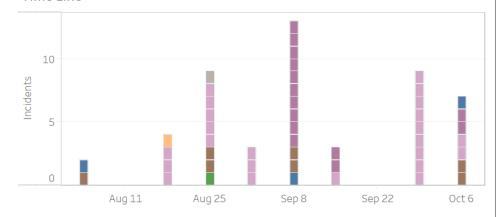
Behavior Drill Down SY2024-2025

Use the "List Detail" and "Count by" filters to update the tables below. For example, if you would like to see a list of students with discipline referrals, change the "List Detail" to "Students". If you would like to see a list of resolutions, change the "List Detail" to "Resolutions". The "Count by" filters update the counts to whatever is selected.



	List Detail Event	Count by: Distinct Stude	Incidents					
Select Year	**TEACHER REFERRAL**	8	1	Event Detail				
Current School Year	11F.2 Theft	1	1	Event Betain			IN SCHOOL JSPENSION 1.000 COUT OF SCHOOL JSPENSION 2.000 COUT OF SCHOOL JSPENSION 2.000 JSPENSION 10.000 JSPENSION 10.000 JSPENSION/DISCI 10.000 JSPENSION/DISCI 10.000 JSPENSION/DISCI 10.000 JSPENSION/DISCI 1.000 JSPENSION 1.000	
School	13B.2 Sexual Activity	1	1	Incident Ti Incidentid	Event Type	Resolution	_	
Washington	11F.2 Theft							
Role Offender	4A.3 Bullying	1	1	10/9/2024 534495			2.000	
Status	7C.2 Insubordination	1	1	10/9/2024 534476			2.000	
Complete	•		1					
Complete			1	10/8/2024 534349	9A.3 Assault	Null		
Federal Event Code Null	9G.2 Fighting	1	1		4A.3 Bullying		10.000	
Resolution All					9A.3 Assault		10.000	
Race/Ethnicity				10/7/2024 534249			1.000	
All					7F.3	22. OUT OF SCHOOL		
Censor							0 5	10
Show Student Names							Suspension	Days

Time Line



Grade

10

Cohort

2027

Sped

All

EL Status

ΑII

Homeless

ΑII

Window

Fall 2024-2025

Reading: Vocabulary Acquisition and Use Click on a School below to show Grade Level Results at the bottom

Language	School	ExamCount						
English	Lin	506						
Exam	Morningside	714						
Reading	VHE	625						
. teaag	Burgess	554						
Domain	Brandon	886						
Vocabulary Acquisition and U	Springdale Park	417						
	Howard	1,062						
Domain Quintile	Jackson Elementary	448						
High	Midtown	1,536						
HiAvg	Bolton	517						
	E Rivers	635						
LoAvg	Parkside	575						
Sort Order	Smith	781						
HiAvg or better	Sutton	1,584						
	Beecher	215					26%	
Cluster	Jackson High	1,162						
All	Toomer	434						
	Benteen	294						
	Garden Hills	432						
All	West Manor	232						
Avg LoAvg Sort Order HiAvg or better Cluster All Grade All Race/ethnicity All Gender All	CSK	377						
	King	795	28%					
	Fickett	371	34%					
Gender	Deerwood	415	31%					
All	Hope-Hill	377	30%			24% 29% 0% 33% 23% 29% 27% 25% 22% 26% 23% 20% 15% 27% 19% 19% 21% 17% 23% 15% 6 21% 16% 15% 19% 14% 18% 14% 18% 19% 20% 12% 6 21% 10% 17% 20% 11%		
	BAMO	245	29%					
Gifted All	BEST MS/HS	261	21%					
MTSS All	Perkerson	289	34%					
MTSS All	Carver Early	465	18%					
REP All	School grade	Exam	Count					
0.11	\\\\\\\\\\\\\\\\\\\\\\\\\\\\\\\\\\\\	2.4.4						

		SCHOOL	grade	Examcount							
SWD/504	All	Washington	09	244	36%	28%		19%		11%	5%
			10	185	29%	25%	19%		14%	1	2%
EL Status All			11	163	37%	27%		20%		7%	9%
All			12	119	29%	31%		19%		16%	5%

Window

Fall 2024-2025

Language

English

Exam

Math

Domain

Geometry

Domain Quintile

High

HiAvg

Avg

LoAvg

Sort Order

HiAvg or better

Cluster

All

Grade

10

Race/ethnicity

All

Gender

All

Gifted All

MTSS All

REP All

SWD/504 All

EL Status

All

Math: Geometry

Click on a School below to show Grade Level Results at the bottom

School	ExamCount							
Midtown	421							
Hank Aaron	16							
North Atlanta	556							
Jackson High	366							
BEST MS/HS	30							
CSK	43							
Washington	174	3:	5%	3	3%	13%	9%	10%
Mays	267							
Carver Early	98							
Therrell	232							
Douglass	273							
South Atlanta	248							

School	grade	ExamCount						
Washington	09	238	57%		22%		11%	5% 4%
	10	174	35%	33%		13%	9%	10%
	11	152	48%		30%		13%	8%
	12	107	46%		28%	1	1% 6%	9%

Grades by Course

Courses are listed by the course name and number listed in the GaDOE State-Funded Course List. Click on a course name to drill down to sections and teachers for that course. Click on a section to see a list of students. Student counts only include students with grades.

School	
All	

Grade Type in current grades

Cohort 2027

Grade Level

Content Area

State Course Name

Course Part

SWD Status All

ELL Status All

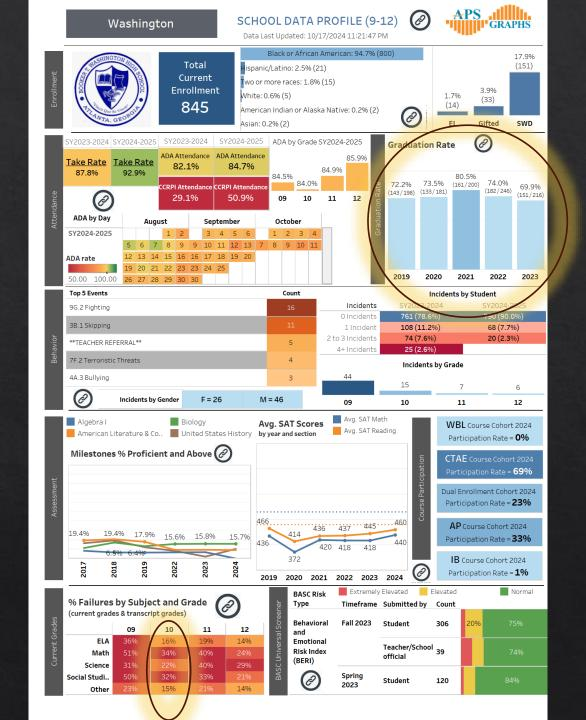
Student Search

Letter Grade

Α
В
С

F

	State Funded Course #	State Funded Course Name	Content Area	# Stude	ents	Gra	ade Di	stribu	tion			
Required	23.06100	Ninth Grade Literature and Com	ELA	1				100%	ó			
	27.08110	Algebra: Concepts and Connectio	Math	1		1			ó			
	26.01200	Biology I (Grades 9-12)	Science	15		67%	6			7 %	20%	7 9
	45.08300	World History	Social Studies	12		58%				25%		17 %
	45.05700	American Government/Civics	Social Studies	17		53%			12%	24	%	12%
be	27.08310	Advanced Algebra: Concepts and	Math	39		49%			3	36%		13%
ď	27.08210	Geometry: Concepts and Connec	Math	69		41%	9	9%	16%		35%	
	45.08100	United States History	Social Studies	5		40%				60%		
	17.01100	Health	PE & Health	3	100%							
	36.05100	Personal Fitness	PE & Health	3		100%						
	28.03300	JROTC Army Leadership Educati	JROTC	1		100%						
	25.52100	Introduction to Healthcare Scien	CTAE	3		67%					33%	
	26.06110	Environmental Science	Science	2		50%				50%	6	
	11.44600	Introduction to Software Techno	CTAE	4		50%			50%			
	01.46100	General Horticulture and Plant S	CTAE	15		40%				60%		
	23.06700	Multicultural Literature and Com	ELA	42		36% 7%		12%		45	5%	
	28.03200	JROTC Army Leadership Educati	JROTC	3		33%		33%)		33%	
<u>8</u>	60.07100	Spanish I	World Language	e 116	27	7%	25%		14%		34%	
Core/Elective	50.03130	Visual Arts/Drawing & Painting I	Fine Arts	7	14%	29%				57%		
Щ	50.03140	Visual Arts/Drawing & Painting II	Fine Arts	14	14%				86%			
Ze/	23.06300	World Literature and Composition	ELA	37	11% 8	8%			81%			
ပ္ပ	25.44000	Essentials of Healthcare	CTAE	10	10% 1	.0%	40%			4	40%	
	02.47100	Basic Agricultural Science	CTAE	1				100%	ó			
	53.03710	Intermediate Band I (Grades 9-12)	Fine Arts	10		50%			20%		30%)
	28.03100	JROTC Army Leadership Educati	JROTC	2		50%				50%	6	
	53.03610	Beginning Band I (Grades 9-12)	Fine Arts	2		50%				50%	6	
	53.02210	Beginning Music Technology	Fine Arts	6	33%				6	57%		
	27.07800	Calculus	Math	1				100%	ó			
	60.07200	Spanish II	World Language	e 4				100%	ó			
	23.03200	Journalism I	ELA	6		33%	17 9	6		50%	6	
ecti	36.05200	Physical Conditioning	PE & Health	7				100%	ó			



Five Year Avg. 74.02



SWD Data Analysis Action Plan

Identify gaps in performance and root causes for the school's placement on the ATSI list.

Actions:

- Review assessment data for SWD, including academic performance, behavioral data, attendance, and Individualized Education Program (IEP) goals.
- Conduct a root cause analysis to identify specific barriers affecting SWD outcomes.
- Gather input from stakeholders, including teachers, parents, and specialists, to understand current challenges.

SWD Professional Development Action Plan

- Build staff capacity to effectively support SWD in the general education setting.
- Actions:
 - Training on Differentiated Instruction: Provide teachers with strategies to differentiate instruction to meet the diverse needs of SWD.
 - Special Education Law and Compliance: Ensure that staff understand the legal requirements of IEPs and 504 Plans, including accommodations and modifications.
 - Behavioral Management Strategies: Train staff on positive behavior intervention and supports (PBIS) and how to implement behavior plans effectively.
 - Co-Teaching and Collaboration: Offer professional development on effective co-teaching models, ensuring that general education and special education teachers collaborate seamlessly
 - ♦ Implement evidence-based instructional strategies that target the academic and behavioral needs of SWD.
 - ♦ Targeted Small Group Instruction
 - ♦ Elicit instruction utilizing research-based best practices.



SWD Observation and Feedback

Provide continuous support and feedback to teachers to improve instructional practices.

Actions:

- Classroom Observations: Conduct regular observations in classrooms with SWD to assess the implementation of instructional strategies and accommodations.
- ♦ Feedback Sessions: Provide teachers with constructive feedback based on observations, highlighting strengths and areas for growth.
- Coaching and Mentoring: Pair teachers with experienced special education coaches or mentors to support the implementation of best practices.
- Peer Observations: Encourage teachers to observe each other's classrooms to learn effective strategies for supporting SWD.



Upcoming Events/ Branding

- ♦ Field Day 27 (11/1 3rd block)
- ♦ Talent Show (December TBA*)
- ♦ Academic Honors Programs(10/30 4th block)
- T Shirts Distribution Ongoing(branding)
- Grade Level Banner
- Group Norms/ Chants
- ♦ Town Halls (1st and 3rd Wednesdays) 6 Town Hall meetings held to date

Big doors swing on small hinges

